

22-23 Climate Survey for Parents/Guardians

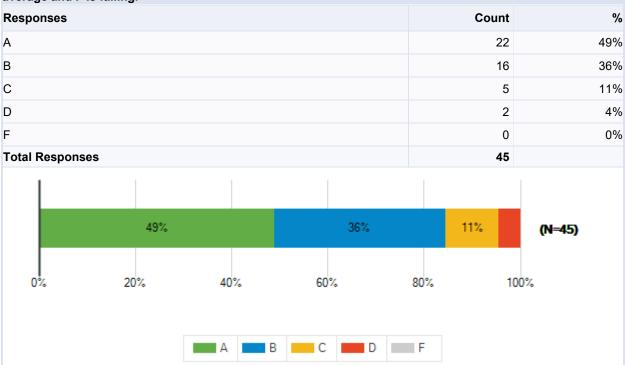
Survey Results

McNeill Elementary

Lamar Consolidated ISD February 1 - 22, 2023



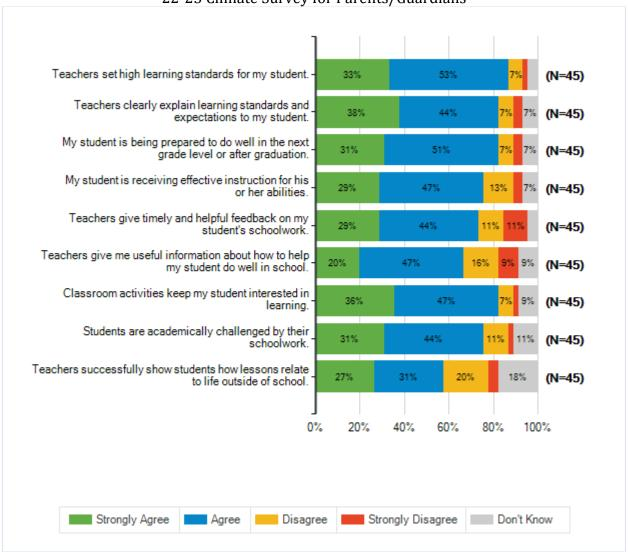
Students receive grades of A, B, C, D or F to report the quality of their work. What grade would you give the overall quality of the education at your student's school? On this scale, A represents outstanding, C is average and F is failing.



How strongly do you agree or disagree with each of the following statements?

Below are statements about the quality of education your student receives at this school. As you respond, please think about your experiences this school year.

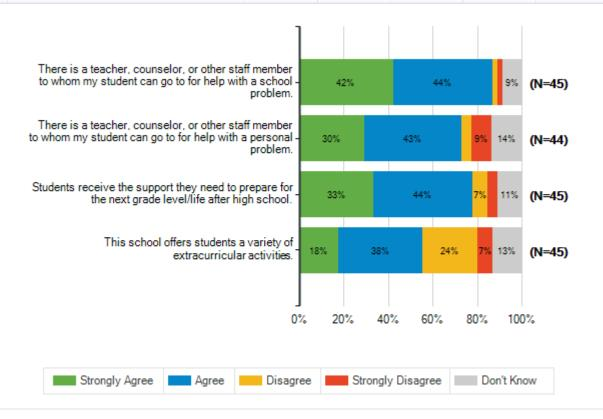
		Strongly Agree	Agree	Disagree	Strongly Disagree	Don't Know	Total Responses
	Teachers set high learning	15	24	3	1	2	
(a)	standards for my student.	33%	53%	7%	2%	4%	45
	Teachers clearly explain	17	20	3	2	3	
(b)	learning standards and expectations to my student.	38%	44%	7%	4%	7%	45
	My student is being prepared	14	23	3	2	3	
(c)	to do well in the next grade level or after graduation.	31%	51%	7%	4%	7%	45
	My student is receiving	13	21	6	2	3	
(d)	effective instruction for his or her abilities.	29%	47%	13%	4%	7%	45
	Teachers give timely and	13	20	5	5	2	
(e)	helpful feedback on my student's schoolwork.	29%	44%	11%	11%	4%	45
	Teachers give me useful	9	21	7	4	4	
(f)	information about how to help my student do well in school.	20%	47%	16%	9%	9%	45
	Classroom activities keep my	16	21	3	1	4	
(g)	student interested in learning.	36%	47%	7%	2%	9%	45
	Students are academically	14	20	5	1	5	
(h)	challenged by their schoolwork.	31%	44%	11%	2%	11%	45
	Teachers successfully show	12	14	9	2	8	45
(i)	students how lessons relate to life outside of school.	27%	31%	20%	4%	18%	



How strongly do you agree or disagree with each of the following statements?

Below are statements about the support students receive at school. As you respond, please think about your experiences this school year.

		Strongly Agree	Agree	Disagree	Strongly Disagree	Don't Know	Total Responses
	or other staff member to	19	20	1	1	4	
(a)		42%	44%	2%	2%	9%	45
	There is a teacher, counselor, or other staff member to	13	19	2	4	6	
(b)	whom my student can go to for help with a personal problem.	30%	43%	5%	9%	14%	44
	Students receive the support they need to prepare for the	15	20	3	2	5	
(c)	next grade level/life after high school.	33%	44%	7%	4%	11%	45
	I his school offers students a	8	17	11	3	6	
(d)		18%	38%	24%	7%	13%	45

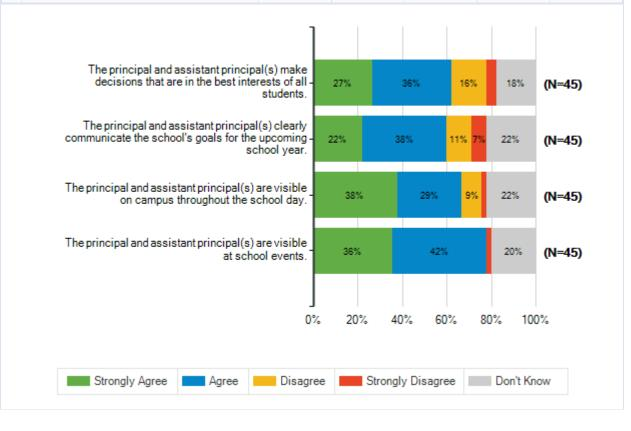


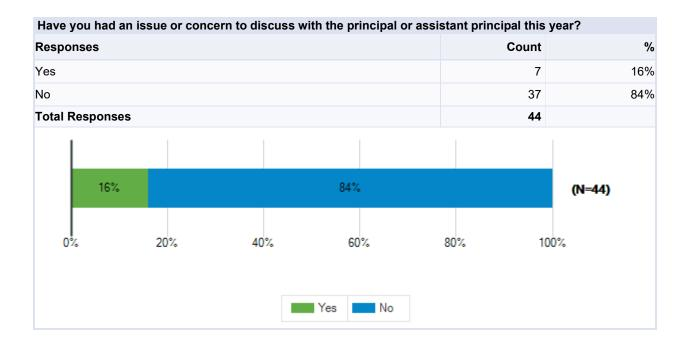
How strongly do you agree or disagree with each of the following statements? Below are statements about the support students receive at school. As you respond, please think about your experiences this school year. **Strongly** Strongly Total Agree Disagree **Don't Know** Disagree Responses **Agree** 29 3 2 0 11 My student receives support (a) that addresses his or her 45 24% 64% 7% 4% 0% individual needs. 2 7 8 25 3 (b) My student's teacher(s) is/are available when needed. 45 18% 7% 4% 56% 16% My student is able to 13 25 4 2 1 (c) complete all of his/her assignments in a timely 45 29% 2% 56% 9% 4% manner. My student receives support that addresses his or her 24% (N=45) individual needs. My student's teacher(s) is/are available when needed. -16% (N=45)My student is able to complete all of his/her 29% 56% (N=45)assignments in a timely manner. 0% 20% 40% 60% 80% 100% Strongly Disagree Strongly Agree Agree Disagree Don't Know

How strongly do you agree or disagree with each of the following statements?

Below are statements related to the principal and assistant principals. As you respond, please think about your experiences this school year.

		Strongly Agree	Agree	Disagree	Strongly Disagree	Don't Know	Total Responses
	The principal and assistant principal(s) make decisions	12	16	7	2	8	
(a)	that are in the best interests of all students.	27%	36%	16%	4%	18%	45
4.	The principal and assistant principal(s) clearly	10	17	5	3	10	
(b)	communicate the school's goals for the upcoming school year.	22%	38%	11%	7%	22%	45
	The principal and assistant principal(s) are visible on	17	13	4	1	10	
(c)	campus throughout the school day.	38%	29%	9%	2%	22%	45
	The principal and assistant	16	19	0	1	9	
(d)	principal(s) are visible at school events.	36%	42%	0%	2%	20%	45



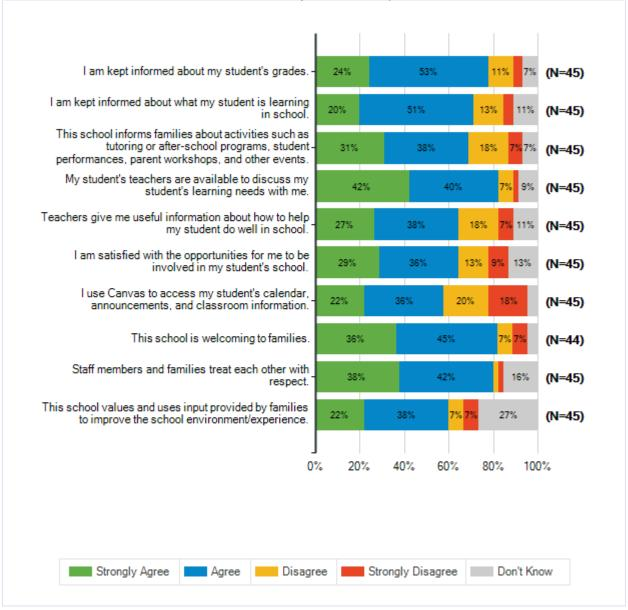


	nen you have had an issue o	r concern to	discuss witl	h a school ad	ministrator		
		Strongly Agree	Agree	Disagree	Strongly Disagree	Don't Know	Total Responses
	h	5	2	0	0	0	
a)	he or she was available to talk to you.	71%	29%	0%	0%	0%	7
	he or she was courteous	5	0	2	0	0	
b)	and listened to your concerns.	71%	0%	29%	0%	0%	7
	he or she responded to	5	1	0	0	1	
C)	your concerns in a professional manner.	71%	14%	0%	0%	14%	7
	ha an aha masalwad waw	4	0	2	1	0	
d)	he or she resolved your concerns.	57%	0%	29%	14%	0%	7
							(14 -7)
	he or she wa	as available to	o talk to you	71	%	29%	(N=7)
	ha ar aha waa aaw	teous and liste	ened to vour 📗				
	he or she was cour		concerns.	71	%	29%	(N=7)
	he or she respon	ded to your co	concerns.	71'			(N=7) (N=7)
	he or she respon	ded to your co	concerns. Toncerns in a small manner.		%	14% 14%	
	he or she respon	ded to your co professio	concerns. Toncerns in a small manner.	71'	%	14% 14%	(N=7)
	he or she respon	ded to your co professio	concerns. Toncerns in a small manner.	71° 57%	%	14% 14%	(N=7) (N=7)

How strongly do you agree or disagree with each of the following statements?

Below are statements about the relationship between you and your student's school. As you respond, please think about your experiences this school year.

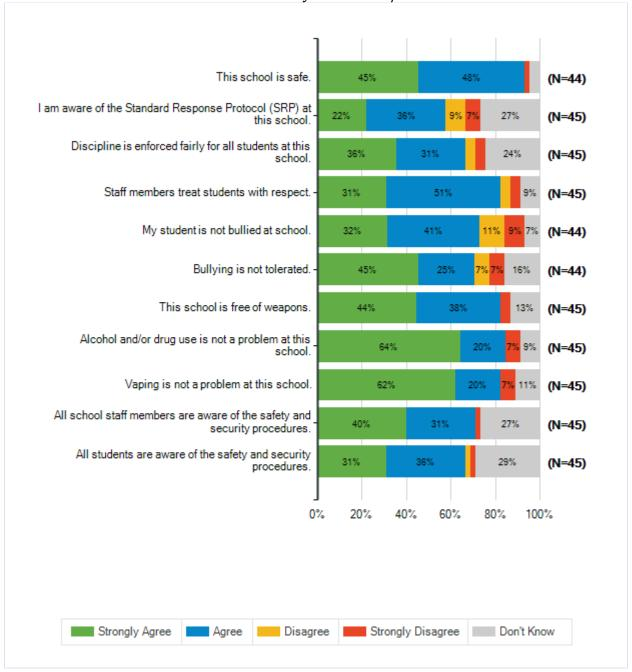
		Strongly Agree	Agree	Disagree	Strongly Disagree	Don't Know	Total Responses
	I am kept informed about my	11	24	5	2	3	
(a)	student's grades.	24%	53%	11%	4%	7%	45
	I am kept informed about	9	23	6	2	5	
(b)	what my student is learning in school.	20%	51%	13%	4%	11%	45
	This school informs families about activities such as tutoring or after-school	14	17	8	3	3	
(c)	programs, student performances, parent workshops, and other events.	31%	38%	18%	7%	7%	45
	My student's teachers are	19	18	3	1	4	
(d)	available to discuss my student's learning needs with me.	42%	40%	7%	2%	9%	45
	Teachers give me useful	12	17	8	3	5	
(e)	information about how to help my student do well in school.	27%	38%	18%	7%	11%	45
	I am satisfied with the	13	16	6	4	6	
(f)	opportunities for me to be involved in my student's school.	29%	36%	13%	9%	13%	45
	I use Canvas to access my	10	16	9	8	2	
(g)	student's calendar, announcements, and classroom information.	22%	36%	20%	18%	4%	45
	This school is welcoming to	16	20	3	3	2	
(h)	families.	36%	45%	7%	7%	5%	44
	01.55	17	19	1	1	7	
(i)	Staff members and families treat each other with respect.	38%	42%	2%	2%	16%	45
	This school values and uses	10	17	3	3	12	
(j)	input provided by families to improve the school environment/experience.	22%	38%	7%	7%	27%	45



How strongly do you agree or disagree with each of the following statements?

Below are statements related to safety and behavior. As you respond, please think about your experiences this school year.

tnis	s school year.						
		Strongly Agree	Agree	Disagree	Strongly Disagree	Don't Know	Total Responses
		20	21	0	1	2	
(a)	This school is safe.	45%	48%	0%	2%	5%	44
	I am aware of the Standard	10	16	4	3	12	
(b)	Response Protocol (SRP) at this school.	22%	36%	9%	7%	27%	45
	5	16	14	2	2	11	
(c)	Discipline is enforced fairly for all students at this school.	36%	31%	4%	4%	24%	45
	Staff mambara tract atudanta	14	23	2	2	4	
(d)	Staff members treat students with respect.	31%	51%	4%	4%	9%	45
	My student is not bullied at	14	18	5	4	3	
(e)	My student is not bullied at school.	32%	41%	11%	9%	7%	44
		20	11	3	3	7	
(f)	Bullying is not tolerated.	45%	25%	7%	7%	16%	44
	This school is free of	20	17	0	2	6	
(g)	weapons.	44%	38%	0%	4%	13%	45
	Alcohol and/or drug use is not	29	9	0	3	4	
(h)	a problem at this school.	64%	20%	0%	7%	9%	45
	Vaping is not a problem at	28	9	0	3	5	
(i)	this school.	62%	20%	0%	7%	11%	45
	All school staff members are	18	14	0	1	12	
(j)	aware of the safety and security procedures.	40%	31%	0%	2%	27%	45
	All students are aware of the	14	16	1	1	13	
(k)	safety and security procedures.	31%	36%	2%	2%	29%	45

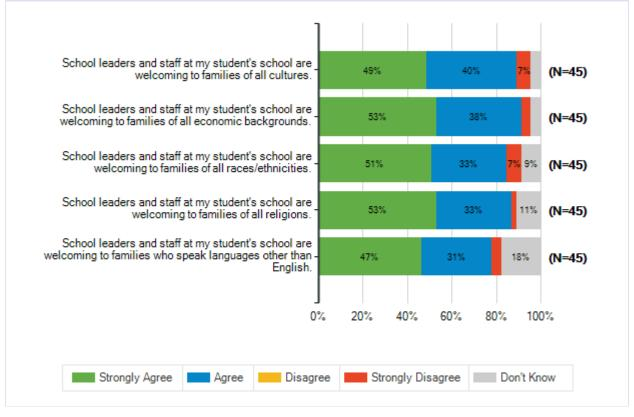


How strongly do you agree or disagree with each of the following statements? Below are statements related to how the school is managed. As you respond, please think about your experiences this school year. **Strongly** Strongly Total Agree Disagree **Don't Know** Disagree Responses **Agree** 28 2 0 11 4 (a) My student's school is clean. 45 24% 62% 4% 9% 0% 22 2 2 2 17 (b) My student has the resources needed for classes. 45 38% 49% 4% 4% 4% My student's school is well-2 16 25 1 1 maintained, with working air (c) conditioning and heat, 45 56% 2% 2% 36% 4% adequate lighting, and wellkept grounds. My student's school is clean. -24% (N=45)My student has the resources needed for classes. 38% 49% (N=45)My student's school is well-maintained, with working air conditioning and heat, adequate lighting, and-36% 56% (N=45)well-kept grounds. 0% 20% 40% 60% 80% 100% Strongly Disagree Strongly Agree Agree Disagree Don't Know

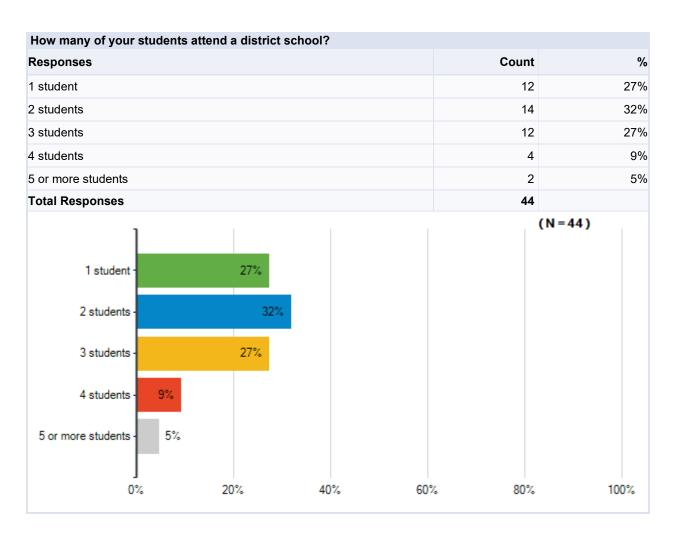
Culture and ClimateThinking about McNeill Elementary , how strongly do you agree or disagree with each of the following statements?

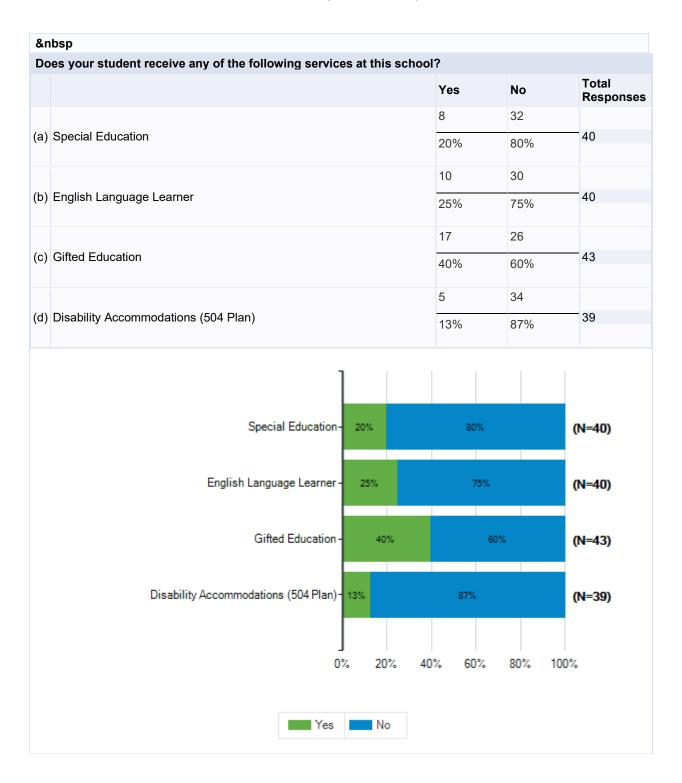
Culture and ClimateThinking about McNeill Elementary , how strongly do you agree or disagree with each of the following statements?

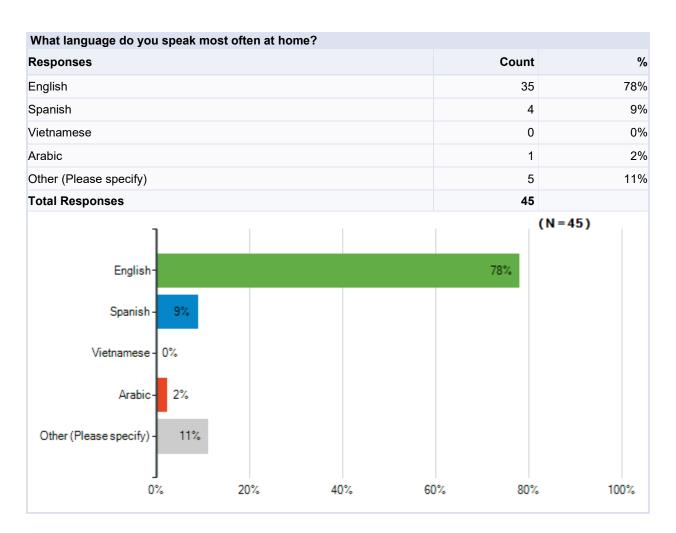
		Strongly Agree	Agree	Disagree	Strongly Disagree	Don't Know	Total Responses
	School leaders and staff at my student's school are	22	18	0	3	2	
(a)	welcoming to families of all cultures.	49%	40%	0%	7%	4%	45
	School leaders and staff at my student's school are	24	17	0	2	2	
(b)	welcoming to families of all economic backgrounds.	53%	38%	0%	4%	4%	45
	School leaders and staff at my student's school are	23	15	0	3	4	
(c)	welcoming to families of all races/ethnicities.	51%	33%	0%	7%	9%	45
	School leaders and staff at my student's school are	24	15	0	1	5	
(d)	welcoming to families of all religions.	53%	33%	0%	2%	11%	45
	School leaders and staff at my student's school are	21	14	0	2	8	
(e)	welcoming to families who speak languages other than English.	47%	31%	0%	4%	18%	45



Responses				Count	%
Pre-Kindergarten				1	2%
Kindergarten				5	11%
Grade 1				3	7%
Grade 2				3	7%
Grade 3				2	5%
Grade 4				4	9%
Grade 5				26	59%
Grade 6				0	0%
Grade 7				0	0%
Grade 8				0	0%
Grade 9				0	0%
Grade 10				0	0%
Grade 11				0	0%
Grade 12				0	0%
Total Responses				44	
Pre-Kindergarten - 2% Kindergarten - 11% Grade 1 - 7% Grade 2 - 7% Grade 3 - 5% Grade 4 - 9% Grade 5 - 6 Grade 6 - 0% Grade 7 - 0% Grade 8 - 0% Grade 9 - 0% Grade 10 - 0% Grade 11 - 0%			59%	(N=	=44)
Grade 12 - 0% 0%	20%	40%	60%	80%	100%







Responses				Count	%
Mail				8	18%
Email				38	84%
Telephone				25	56%
Website				9	20%
Notices brought home by student				27	60%
n-person meetings				21	47%
Other (Please specify)				4	9%
Total Unique Responses				45	
Total Responses				132	
Mail - Email -	18%			84%	
Telephone -		5	6%		•
Website -	20%				
Notices brought home by student-			60%		
In-person meetings -		47%			
Other (Please specify) - 9%					
0%	20%	40%	60%	80%	100%

Note: Multiple answers per participant possible. Percentages added may exceed 100 since a participant may select more than one answer for this question.

Responses			Cou	ınt	%
Email				20	44%
District All-Call system (Skylert)				0	0%
District website				1	2%
Facebook				0	0%
Twitter				0	0%
Notice brought home by student				13	29%
From another parent				1	2%
From a District employee				4	9%
Local news media (TV, radio, newspaper, website)				1	2%
Other (Please specify)				5	11%
Total Responses				45	
Email - District All-Call system (Skylert) - 0% District website - 2% Facebook - 0% Twitter - 0% Notice brought home by student- From another parent - 2% From a District employee - 9% Local news media (TV, radio, newspaper, website) - 2% Other (Please specify) - 11%	29%	44%		(N = 4	
0%	20%	40%	60%	80%	100%